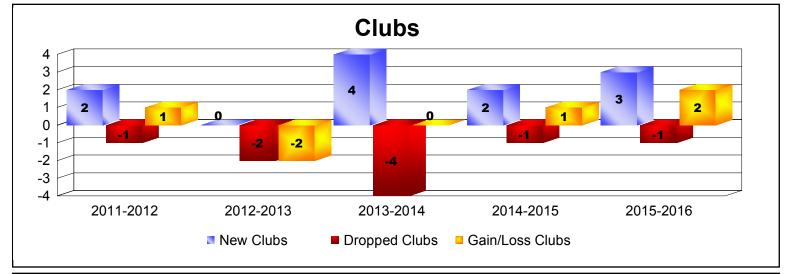
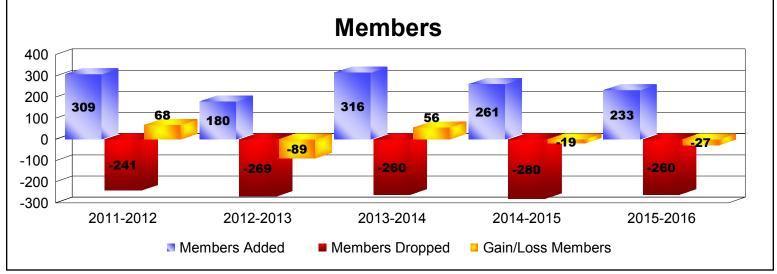
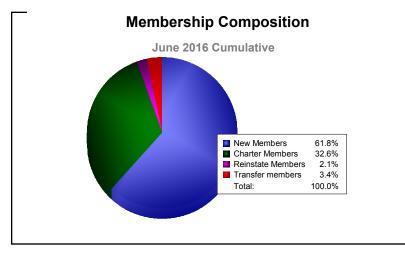
District 118 U

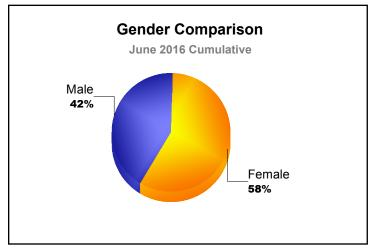
As of June 2016 Cumulative

Year	New Clubs	Dropped Clubs	Gain/ Loss Clubs	New Members	Charter Members	Reinstate Members	Transfer Members	Total Member Added	Total Members Dropped	Gain/ Loss Members
2011-2012	2	-1	1	211	63	28	7	309	-241	68
2012-2013	0	-2	-2	165	2	8	5	180	-269	-89
2013-2014	4	-4	0	183	113	17	3	316	-260	56
2014-2015	2	-1	1	180	74	6	1	261	-280	-19
2015-2016	3	-1	2	144	76	5	8	233	-260	-27
Average	2	-2	0	177	66	13	5	260	-262	-2









MBR0065 Page 1 of 1 9/15/2016 10:42:55AM